

Chord Shapes 1: Basic Scales and Triads:(Bb) (Foundational Knowledge. Apply to all 12 keys)

1. Start with a <u>Bb</u> major scale. The basic "Major" scale in Western Music uses this note grouping.


JimO




2. Build Major and Minor 3rds on each note of the scale to create 3-Part **Tertial Chords.** These are the **Diatonic major, minor and diminished triads/chords for the key.**



3. EXERCISES: Play the following with broken chords in 2 time signatures.






Copyright© 2019, SoundReasonStudio

4. These shapes are called **Arpeggios.**




5. NEW CONCEPT: Each chord has it's own CHORD-SCALE. They all have different NAMES.









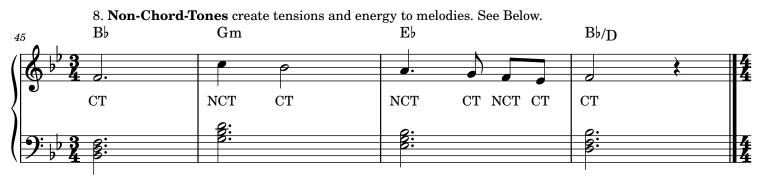







7. Chord-Tones often begin melodies or stop at "rest points". See below.





9. The general category here is **CHORD-SCALE-AGREEMENT**. When harmonizing melodies we try to find chords that "fit" the melody. Chord-Tones totally "agree", for the most part. The Non-Chord-Tones will normally "lead" to Chord-Tones by creating tensions like the ones shown above. **Now, try to fit some chords to this melody.**



* Natural minor can also be called "relative" minor or simply, Aeolian mode.